Vimala College (Autonomous) Thrissur

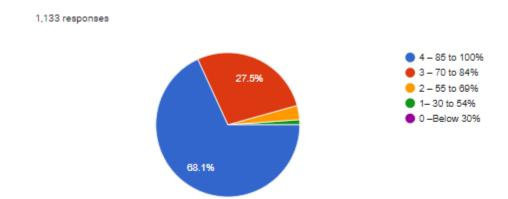


Student Satisfaction Survey

Internal Quality Assurance Cell (IQAC)

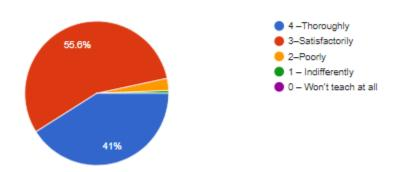
2022-2023

- 1. Please confirm this is the first and only time you answer this survey.
 - a) Yes b) No
- 2. Gender
 - a) Female b) Male c) Transgender
- 3. What degree program are you pursuing now?
 - a) Bachelor's b) Master's c) M Phil d) Doctorate e) Other
- 4. What subject area are you currently pursuing?
 - a) Arts b) Commerce c) Science d) Professional e) Other
- 5. How much of the syllabus was covered in the class? 4-85 to 100% / 3-70 to 84% / 2-55 to 69% / 1-30 to 54% / 0 -Below 30%



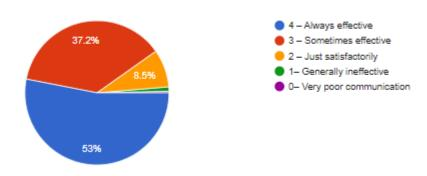
- 6. How well did the teachers prepare for the classes?
 - 4 Thoroughly/3-Satisfactorily/2-Poorly/1 Indifferently/0 Won't teach at all



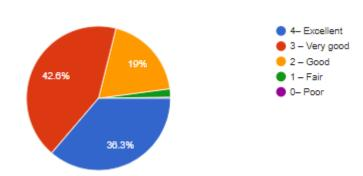


- 7. How well were the teachers able to communicate?
 - 4 Always effective / 3 Sometimes effective / 2 Just satisfactorily
 - 1- Generally ineffective / 0- Very poor communication

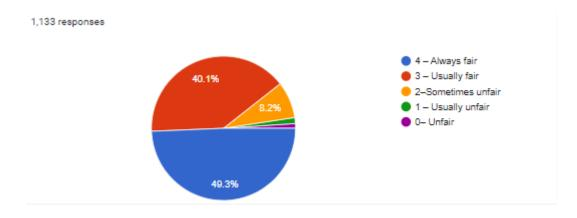




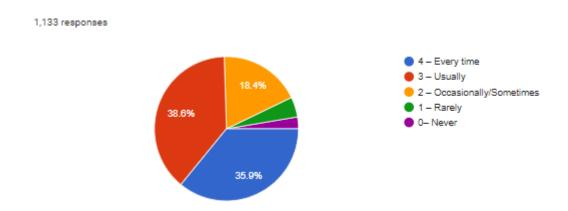
- 8. The teacher's approach to teaching can best be described as
 - 4- Excellent / 3 Very good / 2 Good / 1 Fair / 0- Poor



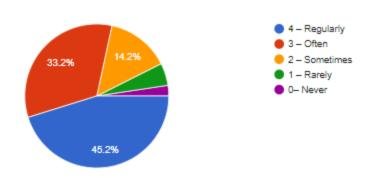
- 9. Fairness of the internal evaluation process by the teachers.
 - 4 Always fair/3 Usually fair/2-Sometimes unfair/1 Usually unfair / 0- Unfair



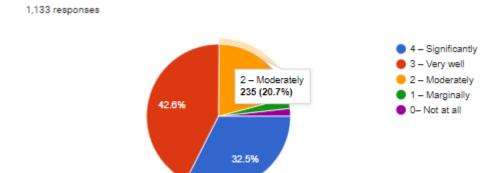
- 10. Was your performance in assignments discussed with you?
 - 4 Every time / 3 Usually / 2 Occasionally/Sometimes / 1 Rarely / 0- Never



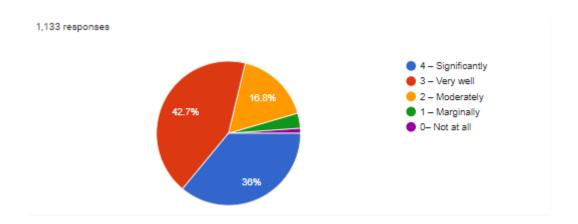
- 11. The institute takes active interest in promoting internship, student exchange, field visit opportunities for students.
 - 4 Regularly / 3 Often / 2 Sometimes / 1 Rarely / 0- Never



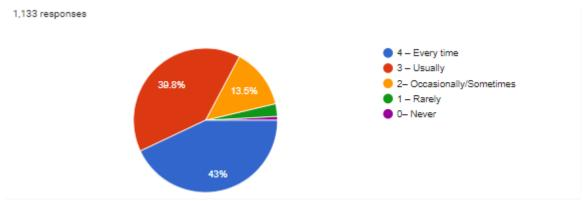
- 12. The teaching and mentoring process in your institution facilitates you in cognitive, social and emotional growth.
 - 4 Significantly / 3 Very well / 2 Moderately / 1 Marginally / 0– Not at all



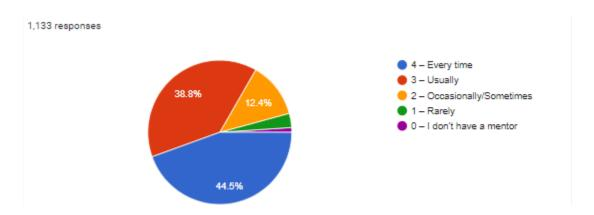
- 13. The institution provides multiple opportunities to learn and grow.
 - 4 Significantly / 3 Very well / 2 Moderately / 1 Marginally / 0- Not at all



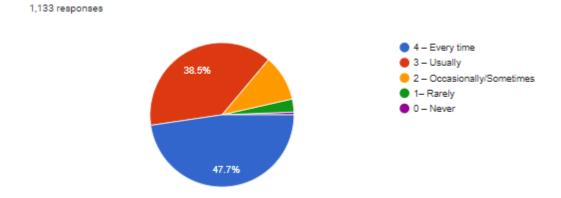
- 14. Teachers inform you about your expected competencies, course outcomes and programme outcomes.
 - 4 Every time / 3 Usually / 2- Occasionally/Sometimes / 1 Rarely / 0- Never



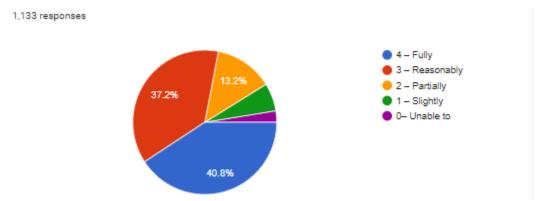
- 15. Your mentor does a necessary follow-up with an assigned task to you.
 - 4 Every time /3 Usually/2 Occasionally/Sometimes /1 Rarely /0 I don't have a mentor



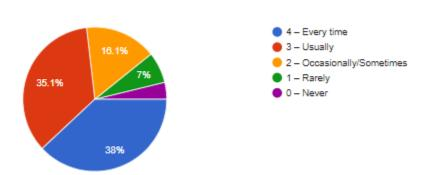
- 16. The teachers illustrate the concepts through examples and applications.
 - 4 Every time / 3 Usually / 2 Occasionally/Sometimes / 1– Rarely / 0 Never



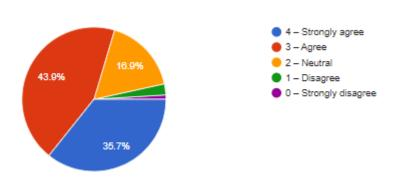
- 17. The teachers identify your strengths and encourage you with providing right level of challenges.
 - 4 Fully / 3 Reasonably / 2 Partially / 1 Slightly / 0- Unable to



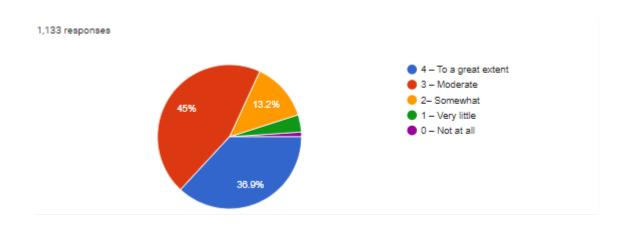
- 18. Teachers are able to identify your weaknesses and help you to overcome them.
 - 4 Every time / 3 Usually / 2 Occasionally/Sometimes / 1 Rarely / 0 Never



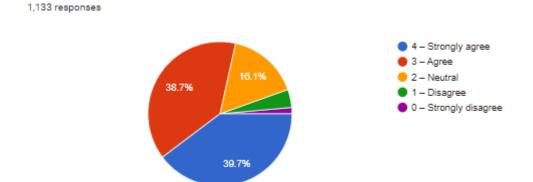
- 19. The institution makes effort to engage students in the monitoring, review and continuous quality improvement of the teaching learning process.
 - 4 Strongly agree / 3 Agree / 2 Neutral / 1 Disagree / 0 Strongly disagree



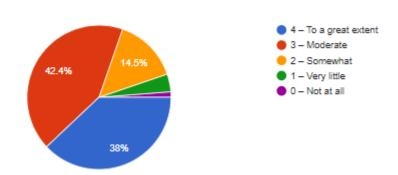
- 20. The institute/ teachers use student centric methods, such as experiential learning, participative learning and problem solving methodologies for enhancing learning experiences.
 - 4 To a great extent / 3 Moderate / 2- Somewhat / 1 Very little / 0 Not at all



- 21. Teachers encourage you to participate in extracurricular activities.
 - 4 Strongly agree / 3 Agree / 2 Neutral / 1 Disagree / 0 Strongly disagree

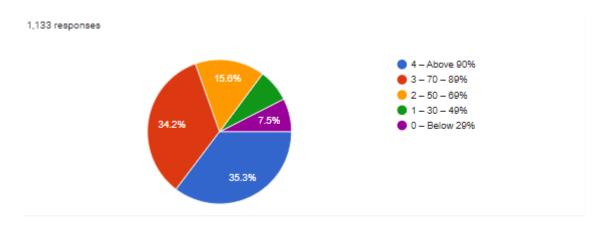


- 22. Efforts are made by the institute/ teachers to inculcate soft skills, life skills and employability skills to make you ready for the world of work.
 - 4 To a great extent / 3 Moderate / 2 Somewhat / 1 Very little / 0 Not at all



23. What percentage of teachers use ICT tools such as LCD projector, Multimedia, etc. while teaching

4 – Above 90% / 3 – 70 – 89% / 2 – 50 – 69% / 1 – 30 – 49% / 0 – Below 29%



24. The overall quality of teaching-learning process in your institute is very good. 4 -Strongly agree / 3 - Agree/ 2 - Neutral / 1 - Disagree / 0 - Strongly disagree

